





Getting Started – SLC Campus

We advise against completing this course on a phone or tablet. Using a laptop or desktop computer, a strong and stable internet connection and good speakers will enable you to have a successful course experience.

Step 1:

You will have received by email a unique licence key for SLC's **Reach OET B Medicine** course which will look like this: **KVHA5HBRTE3MMVHFCR5H**

This token is <u>1 use only</u> and grants you 3 months' access to the course from the date of activation. *Please note, to extend your access there will be a charge of £15 per month extended.*

Step 2:

To activate your token, visit <u>https://slc-campus.avallainmagnet.com/kaplan</u>

Step 3:

If this is the first time you are redeeming an SLC token, click on **<u>Register</u>**.

If you have <u>already studied</u> with SLC online, just enter your details to log in. On your home page click the '+' icon in the top right corner and enter your new token.

Not First Time	KAPLAN MEDICAL SLC-CAMPUS	First Time
	Sign In Register	ſ
	Email example@example.com	
	Forgot password?	
	Remember Me	
	G Sign in with Google	

enquiries@specialistlanguagecourses.com | +44 1273 900213







Step 4: (after clicking <u>Register</u>):

Enter your email address and token and click Register

If you have any problems redeeming your token, please contact <u>admin@specialistlanguagecourses.com</u> for support.

SLC Welcome to SLC Campus		
Sign In	Register	
Email example@email.com		
Token R5MUR2GVDQDZMJNP7JK	6 ()	
Register		

Registration	
W/Lammer	1/3 First time here? We need to know a little about you First Name
	Last Name
	Back Continue

Step 5:

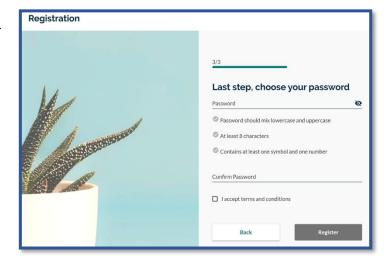
Registration

You will be asked to provide your first and last name then on the next page your address. Then click Continue

PLEASE NOTE – if you see the message "email address already in use", this means you already have an SLC Campus account. Go back to Step 3 and click LOG IN (not REGISTER)

Next you will be asked to create your password. The password must contain a minimum of 8 characters including upper and lowercase letters, a number and a special character.

Accept the Terms and Conditions and click on register.



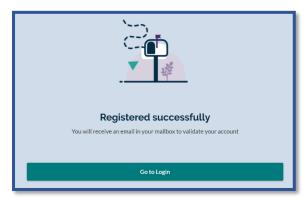






Step 6:

Activate your account:



You will see a message telling you have been sent an email. Go to your inbox and find an email from 'admin' with the subject 'Verify your Email'.

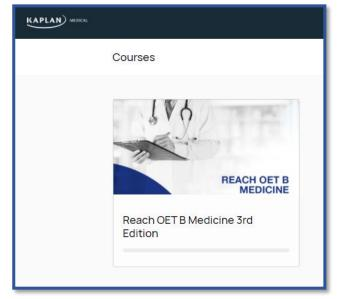
Click on the <u>Verify</u> link and you will be redirected to your new account where you will see your course ready for you to start.

(Make sure to check your junk/spam/updates folders)

Step 7:

Start your course:

From your home page you will see your course. Click on it to start.



From now on, each time you want to access your course, simply go to <u>https://slc-campus.avallainmagnet.com/kaplan</u> and log in.

If you receive an access token to another course in the future you can simply log in to your SLC Campus account, click on the '+' icon in the top right corner of your dashboard and enter the token.

Support:

For any problems or support enquiries, please visit our FAQ page by clicking <u>here</u> or email us at <u>admin@specialistlanguagecourses.com</u>



enquiries@specialistlanguagecourses.com | +44 1273 900213