

Getting Started Guide

Thank you for booking the OET Prepare group course!

In order to be allocated to the correct level of OET Prepare, you must now complete the OET Pulse test.

Please note that your place on the course cannot be confirmed until you have completed the test, so we strongly recommend you take the test within the next 48 hours after your booking to secure your place.

What is OET Pulse?

OET Pulse is a 30-minute English language placement test that assesses your current English language level.

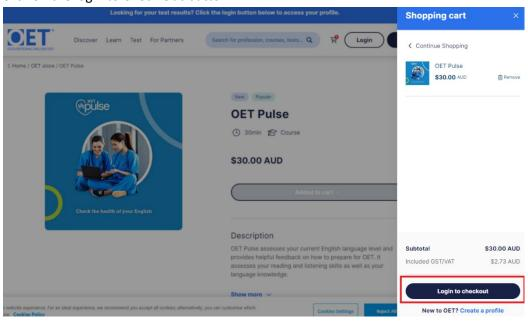
What do I need to take OET Pulse?

For best experience we recommend using a **Windows 10 or 11 laptop** and **Google Chrome browser**.


How can I take OET Pulse?

To activate your OET Pulse, please follow the below steps on a desktop computer/laptop:

- 1. Go to the OET Pulse product on the OET website. The direct link for this product is: https://oet.com/product/oet-pulse
- 2. Add 1 item of OET Pulse to your cart,
- 3. Click on the login to Check Out button:



4. Click on Sign Up

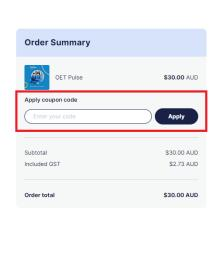


5. Once logged in, please complete your details, and add the coupon code: <Coupon Code>



Checkout

i.e. +61400000000



- 6. Scroll down and click on place order.
- 7. On the first business day (Australia time) after you have ordered OET Pulse, you will receive a registration email to complete your enrolment. You must follow the instructions in this email to finalise your enrolment. The email will be from 'minervatesting' and may appear in your junk mail folder due to email privacy settings.
- 8. Complete the OET Pulse test.
- 9. On completion your results will be available immediately to you.
- 10. You will receive an email within 72hrs of completing OET Pulse with the confirmation of the group you have been placed into, based on your OET Pulse results.

If you have any questions please check our <u>FAQ</u> or alternatively, contact the team on <u>oet@specialistlanguagecourses.com</u>.